661-SF 661-SF/R

TWO WAY BOOKSHELF MTM SPEAKER SIGNATURE AND REFERENCE OPTIONS



0

Your best choice bookshelf speaker for medium to larger rooms. This flexible design is a fantastic stereo bookshelf speaker or for all channels in home theater applications.

SF series

rbh signature product

This popular MTM (mid-tweeter-mid) configuration sets the standard for home theater sound and combines the power of multiple drivers for greater dynamic response and directivity.



661-SF 661-SF/R

The reality of a perfectly timbrematched home theater is possible when using the 661-SF. This speaker can be used as left and right main channels for music and home theater systems, or can also be used as a center channel or surround channel. The versatile 661-SF utilizes dual 61/2-inch aluminum cone woofers and a 1-inch fabric dome tweeter to deliver life-like dialog and vibrant on-screen sound effects with superb clarity. Team these with one or more RBH Subwoofers to complete your dream theater.

Want to enhance your experience even further? The 661-SF/R is the answer! This upgrade includes:

RBH Reference AMT tweeter
Dual RBH Reference
aluminum mid driver with solid
metal phase plugs

- Enhanced crossover circuit



- Available in black or silver, signature or reference aluminum drivers

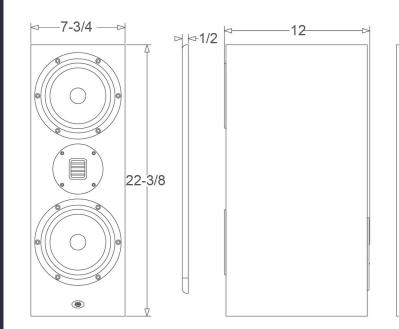
- Provides timbre matched options for multi-channel sound across all freestanding, bookshelf, on-wall and in-wall products in the SF, SV or SI-Series

- Individually hand assembled and tested. Cabinet made in USA of High Density Fiberboard (HDF)



*Limited Warranty for 10 years (with registration) from date of purchase to be free from defects and workmanship. For more information contact your RBH dealer or check our website.

It is RBH Sound policy to continuously incorporate improvements into products; all specifications are subject to change without notice. For the most current information visit us online at https://rbhsound.com. Copyright ©2023 RBH Sound. All Rights Reserved.



Model

SYSTEM TYPE

SENSITIVITY

(2.83V @ 1Mete

DRIVE UNITS

FREQUENCY RESPONSE

RECOMMENDED POWER

TWEETER PROTECTION

CROSSOVER SLOPE

CABINET/ COLOR

FINISHED DIMENSIONS

IMPEDANCE

GRILLE

WFIGHT

WARRANTY

CROSSOVER FREQUENCY

661-SF

90dB

Yes

6Ω

2700Hz

24dB/Octave

Satin White

21 lbs (9.53 kg)

*10 Year Limited

Freestanding Loudspeaker

(2) 1" Soft Dome Tweeter, (1) 6.5"

HDF construction, Satin Black or

White or black high quality cloth


7-3/4" x22-3/8"x12-3/8"

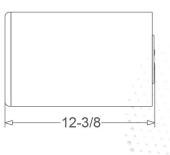
(197 x 569 x 315mm)

Aluminum Cone Woofer

50Hz-20kHz (±3dB)

75-200 Watts





661-SF/R

90dB

Yes

6Ω

White

2700Hz

24dB/Octave

21 lbs (9.53 kg)

10 Year Limited

75-250 Watts

Freestanding Loudspeaker

(1) 1.38"x1" AMT Tweeter, (2) 6.5"

Aluminum Cone Phase Plug Woofer

HDF construction, Satin Black or Satin

White or black high quality cloth

7-3/4" x22-3/8"x12-3/8"

(197 x 569 x 315mm)

50Hz-40kHz (±3dB)



available in standard or reference

Designed, Engineered, Tested and Assembled in USA from American and Imported Parts

RBH Sound • 382 Marshall Way, Ste A, Layton, Utah • USA • 84041 (801) 543-2200 • https://rbhsound.com